Google Shopping Affiliate Program Policy

Last edited: August 16, 2019

Version: 1.0

Table of Contents

- 1. Welcome
- 2. Google Shopping Overview
- 3. <u>Affiliate Program Policies</u>
- 4. <u>Promotional Content</u>

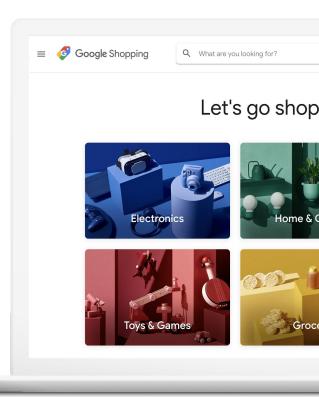
Welcome!

Thank you for choosing to partner with Google Shopping.

Please review the following program policy. It will help you get familiar with the do's and don'ts of our program and provide an overview of assets to use on your site.

If you have any questions, please reach out to <u>affiliates-help-external@google.com</u>.

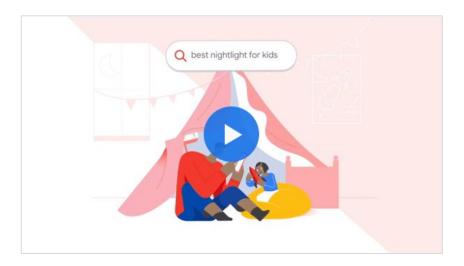
We look forward to working with you!



Google Shopping Overview

What is Google Shopping?

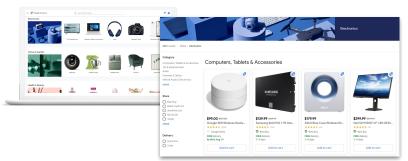
Google Shopping helps people find the best prices, products, and places to buy.



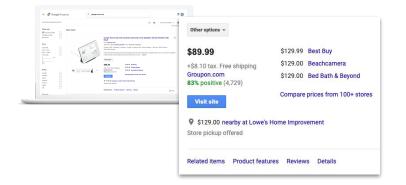
Want to learn more?
Watch now

How does Google Shopping work?

Search millions of products




Compare prices and options



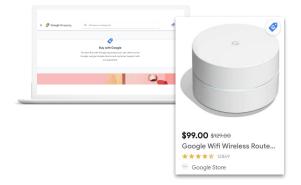


Shop thousands of stores, including local and brand-name stores





Purchase directly on Google, backed with the Google Guarantee



Google Shopping

Affiliate Program Policies

Affiliate restrictions: Do's and Don'ts

Do's

- Only promote items with this cart icon on Google Shopping. This cart icon indicates items you can buy directly on Google and are covered by the Google Guarantee.
- Only promote products that are in the Google Shopping product feed on the CJ network.
- Only promote Google Shopping in the following territory: United States of America.
- All video content promoting Google Shopping must be reviewed in advance and approved by Google.

Don'ts

- Do not promote products on behalf of Google Shopping from the following merchants:
 Target, Costco, Zoro, Overstock, Wayfair, and Nike.
- Do not promote the following products: Gift cards from any merchant or brand.
- Do not promote Google Shopping through use of SMS text, phone calls and email marketing, including triggered emails and newsletters.

Editorial requirements

When referring to "Google Shopping" in copy, always use the full name. Do not shorten to "Shopping" or "Google". Always make sure that "Google Shopping" is within the same text plane and not cut into separate planes.



"Buy this toy on Google Shopping"



"Buy this toy on Shopping"



"Buy this toy on Google"

For creative assets like logos and digital banners, only use those outlined in the **Promotional Content** section or what's uploaded in the CJ platform.

For product images, only use images directly from the product page you are promoting from Google Shopping.

Logo usage requirements

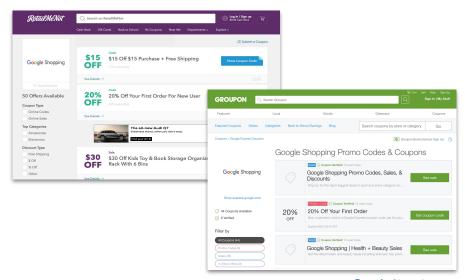
Please visit the CJ platform for all digital assets, deals, offers, and more.

Approved Google Shopping wordmark

Preferably shown on a white background. A light background using a maximum 5% tint of black is also acceptable.



Appropriate usage examples from other affiliates



Google Shopping

Logo usage requirements

There are many ways to display the Google Shopping logo. Below are best practices to ensure legibility:



Google Shopping









Make sure logo isn't warped

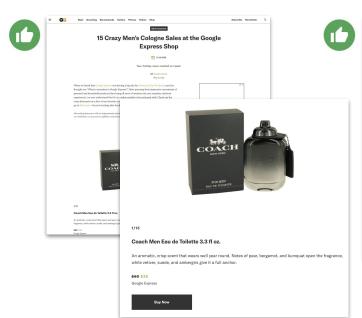


Don't overlay on images

Google Shopping

Best practices on how to link to Google Shopping

There are many ways to link to Google Shopping. Below are some examples of content we liked:







Note: these are examples from Google Express, but still applicable to Google Shopping.

Promotional Content

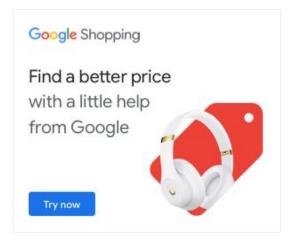
Promotional content

Please visit the CJ platform for all digital assets, deals, offers, and more.

Logos

Google Shopping

Digital Banners



Promotions

Promoting free delivery

Free delivery kicks in when items in the customer's basket exceed the store's specified minimum. Here's suggested language you can use:

- Free delivery if you order the store minimum – \$15 to \$25 for most stores
- Order the store minimum for free delivery – \$15 to \$25 in most cases.

Deals and sales

All live promotions are in the CJ platform.

Thank you!

Need help? affiliates-help-external@google.com