Cultural Moments Activities & Resources

A toolkit for Educators looking to celebrate popular holidays and significant moments with their students.



Table of Contents

- 1. International Women's Day
- 2. <u>World Health Day</u>
- 3. <u>Women's Equality Day</u>
- 4. Read A Book Day
- 5. International Literacy Day
 - a. Literary Classics + Bookmarks
 - b. <u>Bookmarks</u>
- 6. <u>Hispanic Heritage Month</u>
 - a. Crossword puzzle
 - b. <u>Report + passport</u>
- 7. World Mental Health Day
 - a. <u>Guided meditation</u>
 - b. <u>Self-care journal</u>
- 8. <u>Halloween</u>
 - a. Build a monster
 - b. <u>Color by numbers + mad lib</u>
- 9. <u>Native American Heritage Month</u>
- 10. World Kindness Day



Table of Contents

11. Winter Holidays

- a. <u>Ugly Sweater Activity</u>
- b. Holiday Cards
- 12. Black History Month
- 13. National Inventors' Day
- 14. World Oceans Day
- 15. Women's History Month
- 16. National Pet Week
- 17. Mental Health Awareness Month
- 18. Back to School
 - c. Bulletin Board
 - d. Icebreaker
 - e. Goal Setting Worksheet
- 19. Thanksgiving
- 20. New Year



World Health Day Journaling Activity



This World Health Day, encourage students to journal about how they are looking after their wellbeing during distance learning.

By making their own copy of <u>this Google Slides</u> <u>template</u>, students can use text and stickers to provide feedback. This can serve as a great resource for checking in with students.

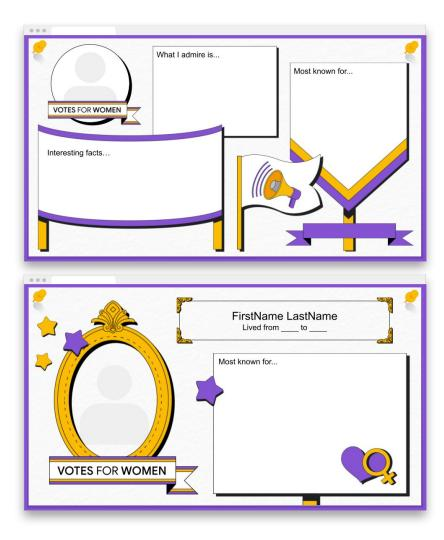


Women's Equality Day Virtual Poster Board & Playlist Report



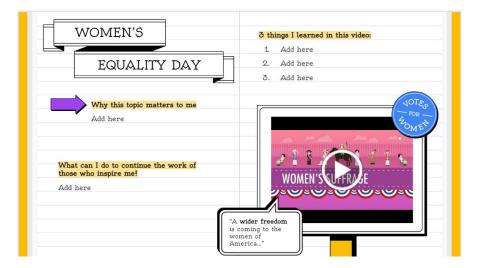
This #WomensEqualityDay, we've created a #GoogleSlides template for teachers and students to 1 research 2 celebrate, and 3 bring visibility to the suffragettes who fought for women's voting rights in the US.

By making their own copy of <u>this Google Slides</u> <u>template</u>, students can use text and stickers to provide feedback. This can serve as a great resource for checking in with students.



Dive into this <u>curated playlist</u> to uncover a brief history of Women's Suffrage, then encourage your students to share their learnings with classmates using a Google Slides book report.

To get started, open this <u>Slides deck</u> and make a copy by selecting File > Make a copy > Entire presentation.




Read A Book Day Virtual Bookshelf



This Read A Book Day, encourage students to continue their reading journeys with this virtual bookshelf that students can use to document recent reading and share with classmates, teachers, and parents.

By making their own copy of <u>this Google Slides</u> <u>template</u>, students can use text, images, and stickers, to present their virtual bookshelves to the class, either in-person or virtually.

To add portraits, select Insert > Image. You will be prompted to choose an option. Once the image appears on the Slide, right click on the image and select Order > Send to back to ensure the colorful graphic is visible.




International Literacy Day



Celebrate International Literacy Day with this YouTube playlist and make-your-own bookmark activities.

To get started, make a copy of this <u>slides deck</u> by selecting File > Make a copy > Entire presentation.






This International Literacy Day, express the importance of literacy and encourage students to keep reading with free downloadable bookmarks

By making their own copy of <u>this Google Slides</u> <u>template</u>, students can use text, images, and stickers, to customize their bookmarks.

To add portraits, select Insert > Image. You will be prompted to choose an option. Once the image appears on the Slide, right click on the image and select Order > Send to back to ensure the colorful graphic is visible.



Hispanic Heritage Month

This Hispanic Heritage Month, celebrate with your students using this crossword puzzle featuring terms from Hispanic culture and the names of accomplished Hispanic Americans.

Make a copy of <u>this Google Slides template</u>. Keep your copy of Slides 3 & 4 as the answer key, but be sure to remove these Slides before students make a copy.



Take your students on a trip this Hispanic Heritage Month. Using this ready-to-go report template and virtual passport, students can explore different Hispanic countries and share their learnings with the class.

Head to this <u>Google Slides template</u> to get started. Make a copy by selecting File > Make a copy > Entire presentation.

Pa	assport	* Mexico *	
Add your photo here	Shelly First name Johnson Lastname 07-21-2006 Peach cobbler Date of birth Favorite food Jeffug Johnsont Signatufe	Visitor pass	PERU
dditional notes: Caution: easily excited	d about learning!		Puerto Rico

World Mental Health Day

This World Mental Health Day, support your students in their self-care practices. Use this guided meditation exercise to teach about the benefits of mental and emotional health

By making their own copy of <u>this Google Slides</u> <u>template</u>, students can use text, images, and stickers, to customize their meditations.

To add portraits, select Insert > Image. You will be prompted to choose an option. Once the image appears on the Slide, right click on the image and select Order > Send to back to ensure the colorful graphic is visible.



This World Mental Health Day encourage your students to reflect on how they exercise self-care through this ready-to-use journal in Google Slides.

By making their own copy of this <u>Google Slides</u> <u>template</u>, students can use text, images, and stickers, to customize their journal.

To add portraits, select Insert > Image. You will be prompted to choose an option. Once the image appears on the Slide, right click on the image and select Order > Send to back to ensure the colorful graphic is visible.








This Halloween, guide your students in building their own monsters using mix-and-match body parts, or drawing their own, to create never-before-seen creatures.

By making their own copy of <u>this Google Slides</u> <u>template</u>, students can use text, images, and stickers, to customize their monsters.



Treat your class this Halloween with some frightfully fun and printable activities available in Google Sheets. Students can complete a spooky mad lib or try color by numbers to create some fun Halloween images.

Open <u>this Google Sheet</u> to get started (if you dare). Make a copy by selecting File > Make a copy > Entire presentation.




Native American Heritage Month Research Report

This Native American Heritage Month and every month, celebrate the culture and heritage of Native Americans who deeply enrich the quality and character of the United States. Use this resource with your students to learn about and honor their heritage.

By making their own copy of <u>this Google Slides template</u>, students can use text, images, and stickers, to customize their report.

To add portraits, select Insert > Image. You will be prompted to choose an option. Once the image appears on the Slide, right click on the image and select Order > Send to back to ensure the colorful graphic is visible.

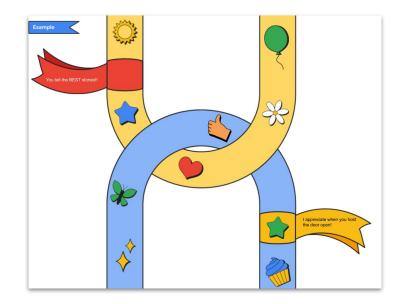


World Kindness Day Compliment Chain



This #WorldKindnessDay, set off a chain reaction in your classroom, using this compliment chain activity to encourage students to share positive feedback.

By making their own copy of <u>this Google Slides</u> <u>template</u>, students can use text, images, and stickers, to customize their compliment chains




Winter Holidays



During the Winter holiday, use this Google Slides resource with students so that they can create their own ugly sweater.

By making their own copy of <u>this Google Slides</u> <u>template</u>, students can use text, images, and stickers, to customize their look.

To add portraits, select Insert > Image. You will be prompted to choose an option. Once the image appears on the Slide, right click on the image and select Order > Send to back to ensure the colorful graphic is visible.



Students can take home some holiday spirit with this craft activity in Google Slides. Have your class design their own greeting cards with font, backgrounds and stickers of their choice.

Open this <u>Google Slides deck</u> to get started. Make a copy by selecting File > Make a copy > Entire presentation.




Black History Month

This Black History Month, encourage students to research the rich legacy of Black Americans. Using Google Slides, students can organize their findings and present their learnings.

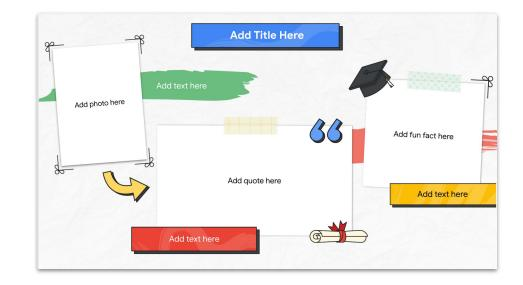
Make a copy of <u>this Slides template</u>. Students can use text, images, and stickers, to customize their exhibit.

To add portraits, select Insert > Image. You will be prompted to choose an option. Once the image appears on the Slide, right click on the image and select Order > Send to back to ensure the colorful graphic is visible.



Challenge your students to go beyond what they know and discover something new this Black History Month. Students can explore the people, places, and events that they want to learn more about and share their findings using this customizable research template in Google Slides.

Open this <u>deck</u> to get started. Make a copy to gain access by selecting File > Make a copy > Entire presentation.



National Inventors' Day Invention Machine Activity

Kick off National Inventors' Day in your classroom with this engaging Jamboard activity, which allows students to use various machines to create their own invention.

By making their own copy of <u>this Jamboard template</u>, students can use text, images, and stickers, to customize their invention.



World Oceans Day Field Journal



This World Oceans Day, encourage students to gain an understanding of, and appreciation for, the ocean by completing a field journal using Google Earth.

Dive into <u>this Slides deck</u> to get started! Make a copy by selecting File > Make a copy > Entire presentation.



Women's History Month


This year, tell HER-story. Grab a copy of this hot-off-the-press Magazine template and inspire your students to honor the iconic women in their lives.

By making their own copy of <u>this Google Slides</u> <u>template</u>, students can use text, images, and stickers, to customize their magazines.



History and creativity meet with this Women's History Month activity. Have your students customize postcards from the point of view of different historical figures.

Open this <u>Slides</u> deck to get started! Make a copy by selecting File > Make a copy > Entire presentation.

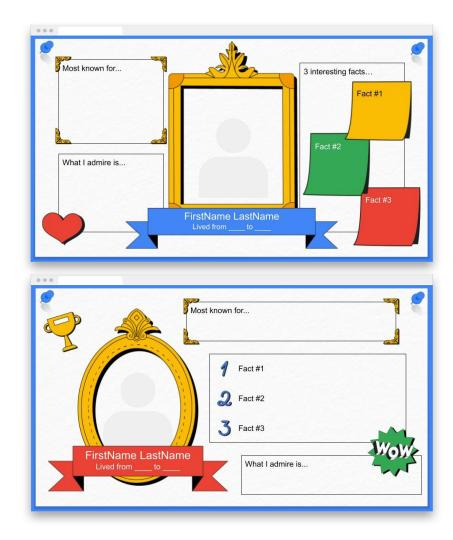


M BOOTH Google for Education

This International Women's Month, encourage students to research and celebrate the achievements and contributions of women throughout history using a virtual poster board.

By making their own copy of <u>this Google Slides</u> <u>template</u>, students can use text, images, and stickers, to present their virtual poster boards to the class, either in-person or virtually.

Shedding light on the rich history of women throughout time, across disciplines, and beyond borders can help students reflect on the significance of inclusion in the past, present, and future.



National Pet Week Build a Pet



Let your students' imagination run wild this #NationalPetWeek with this fun classroom activity. Students can build their own pet using a variety of images and stickers in #GoogleSlides.

By making their own copy of <u>this Slides deck</u>, students will be steps away from bringing their own furry best friend to life.





All about my pet!

My pet's name is	Elliot	. Quack		
My pet is	11	years old		
My pet eats	hay and toast with butter			
My pet lives in	the park behind my house			
My pet's favorite t	thing to do is	run around		
My pet and I love	to watch TV a	and eat popcorn		
My pet is the best! I	found my pet slee	eping in the tall		
grass behind my sc	hool. I brought the	em to the park so		
they could swim in	the pond and run a	around in an open		
space. Elliot R. Quad	ck loves to swim a	fter a long day!		

Mental Health Awareness Month Gratitude Journal



Encourage your students to practice mindfulness during #MentalHealthAwarenessMonth with this gratitude journaling activity in #GoogleSlides.

By making their own copy of <u>this Slides deck</u> students can reflect on what they're thankful for.



Back to School

Give your classroom a personal touch this school year with customizable bulletin board templates, available in both online and printable format. Encourage students to get to know one another using fun and engaging prompts, or create your own ice breakers!

Open this <u>Slides deck</u> to get started! Make a copy by selecting File > Make a copy > Entire presentation.



Looking for a fun and engaging icebreaker activity to help your students get to know one another? Try this interactive bingo game in Google Slides, available in online and printable formats.

Open this <u>Slides deck</u> to get started! Make a copy by selecting File > Make a copy > Entire presentation.

B ● O G O Get to Know Me ★					
Add your	Add your	Add your	Add your	Add your	
own	own	own	own	own	
icebreaker	icebreaker	icebreaker	icebreaker	icebreake	
Add your	Add your	Add your	Add your	Add your	
own	own	own	own	own	
icebreaker	icebreaker	icebreaker	icebreaker	icebreaker	
Add your	Add your	4REE SPA Ch	Add your	Add your	
own	own		own	own	
icebreaker	icebreaker		icebreaker	icebreake	
Add your	Add your	Add your	Add your	Add your	
own	own	own	own	own	
icebreaker	icebreaker	icebreaker	icebreaker	icebreake	
Add your	Add your	Add your	Add your	Add your	
own	own	own	own	own	
icebreaker	icebreaker	icebreaker	icebreaker	icebreaker	

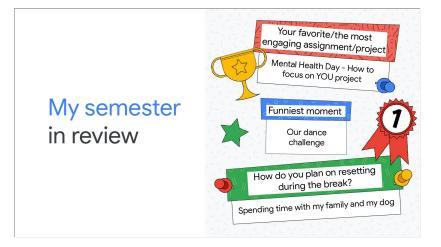
Semester in review

Semester in Review

Take a look back at your semester and share your favorite moments.

To get started, click <u>here</u> select File > Make a Copy > Entire Presentation to make a copy of the template.

Want to share it? Save your image as a .jpg by going to File>Download>JPEG image (.jpg, current slide).



Thanksgiving Gratitude Tree



Encourage students to reflect on what they're thankful for with this gratitude tree in Google Slides.

Open this <u>Slides deck</u> to get started! To get access, make a copy by selecting File > Make a copy > Entire presentation.



New Year Self-Reflection Countdown



Reflecting on 2022 can set you up for more success and gratitude in 2023. What are you most proud of from last year? What skills did you learn? You and your students can answer those questions and more here with this self-reflection activity.

Open this <u>Slides deck</u> to get started! To get access, make a copy by selecting File > Make a copy > Entire presentation.

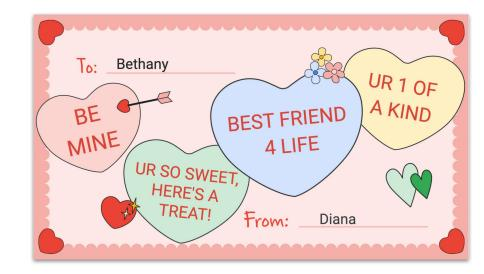




Valentine's Day

For this assignment, customize your own heart shaped candy for Valentine's Day! Write a short phrase, poem, or letter to share with your loved ones and friends.

Open this to get started.




President's Day



Encourage students to put their presidential cap on! Students can create their own customizable presidential campaign poster including creating a slogan, adding in a picture, and using the prompt "What I would do as president" to get their presidential message shared.

Open this <u>deck</u> to get started. Make a copy to gain access by selecting File > Make a copy > Entire presentation.



International Women's Day

The universe is calling for a new action hero! For this activity, students will choose a woman in STEM to research and set up her super hero profile. Use the Google Slides deck to fill out prompts like her accomplishments, super powers, and 3 fun facts!

Open this <u>deck</u> to get started. Make a copy to gain access by selecting File > Make a copy > Entire presentation.



Goal Setting Worksheet

Help students make the most out of their school year and visualize their best selves with these customizable goal setting worksheets. Students can list goals, write a letter to their future selves, or create a vision board!

Open this <u>Slides deck</u> to get started! Make a copy by selecting File > Make a copy > Entire presentation.



Stay Tuned for More Ways to Celebrate Cultural Moments

